Derived Born cross sections of e^+e^- annihilation into open charm mesons from CLEO-c measurements^{*}

Xiang-Kun Dong(董相坤)^{1;1)} Liang-Liang Wang(王亮亮)^{2;2)} Chang-Zheng Yuan(苑长征)^{2,1;3}

¹ University of Chinese Academy of Sciences, Beijing 100049, China

² Institute of High Energy Physics, Chinese Academy of Sciences, Beijing 100049, China

Abstract: The exclusive Born cross sections of the production of D^0 , D^+ and D_s^+ mesons in e^+e^- annihilation at 13 energy points between 3.970 and 4.260 GeV are obtained by applying corrections for initial state radiation and vacuum polarization to the observed cross sections measured by the CLEO-c experiment. Both the statistical and the systematic uncertainties for the obtained Born cross sections are estimated.

Keywords: electron-positron annihilation, charm production, Born cross section, radiative correction

PACS: 13.66.Bc, 13.25.Gv, 14.40.Rt **DOI:** 10.1088/1674-1137/42/4/043002

1 Introduction

In the energy range between the mass of the $\psi(3770)$ (just above the smallest open charm production threshold of D^0D^0) and 4.7 GeV, which contains guite a few open charm production thresholds, several vector charmonium-like structures (known as Y states, e.g. $Y(4260), Y(4360), Y(4660) \dots$ have been discovered in e^+e^- annihilation into hidden-charm final states [1– 6 over the past decade. Their strong coupling to the hidden-charm final states and the difficulty in fitting all of the Y states to the potential model prediction [7] indicates that they could be exotic particle candidates, like hybrids, tetraquarks, meson molecules and so on [8]. The exclusive cross sections of e⁺e⁻ annihilation into open charm final states could give the detailed coupling strength of these charmonium-like states to the open charm final states and could help in understanding the nature of these charmonium-like states. Such exclusive open charm cross sections have been measured by the BaBar [9–11] and Belle [12–17] experiments through initial state radiation (ISR) and by the CLEO-c [18] experiment with a set of scan data. The errors in CLEO-c's results are relatively small but the observed exclusive cross sections are not corrected for the radiative correction. As the event selection efficiency in this CLEO-c measurement does not depend on the radiative correction, it is possible to apply the radiative correction directly to the observed cross sections to get the Born cross sections, which have a clear definition and are more convenient in result comparison and theoretical application.

In this paper, we calculate the ISR correction to the observed exclusive cross sections of the open charm production in e^+e^- annihilation measured by CLEO-c [18], including the channels $e^+e^- \rightarrow D^0\bar{D}^0$, $D^{*0}\bar{D}^0$ +c.c., $D^{*0}\bar{D}^{*0}$, D^+D^- , $D^{*+}D^- + c.c.$, $D^{*+}D^{*-}$, $D^+_sD^-_s$, $D^{*+}_sD^-_s + c.c.$, $D^{*+}_sD^+_s$, $D^*_sD^+_s$, $D^*_sD^-_s$, $D^*_sD^+_s$, $D^*_sD^-_s$

This paper is organized as follows: the theoretical formulae for the radiative correction are described first, followed by the calculation procedure, and finally the final results are presented.

Received 20 November 2017, Revised 1 February 2018, Published online 20 March 2018

^{*} Supported in part by National Natural Science Foundation of China (NSFC) (11235011, 11475187, 11521505, U1632106), the Ministry of Science and Technology of China (2015CB856701), Key Research Program of Frontier Sciences, CAS, (QYZDJ-SSW-SLH011) and the CAS Center for Excellence in Particle Physics (CCEPP)

¹⁾ E-mail: dongxiangkun14@mails.ucas.edu.cn

²⁾ E-mail: llwang@ihep.ac.cn

³⁾ E-mail: yuancz@ihep.ac.cn

Content from this work may be used under the terms of the Creative Commons Attribution 3.0 licence. Any further distribution of this work must maintain attribution to the author(s) and the title of the work, journal citation and DOI. Article funded by SCOAP³ and published under licence by Chinese Physical Society and the Institute of High Energy Physics of the Chinese Academy of Sciences and the Institute of Modern Physics of the Chinese Academy of Sciences and IOP Publishing Ltd

2 Radiative correction

At a center-of-mass energy \sqrt{s} , the experimentally observed cross section (σ^{obs}) of e⁺e⁻ annihilation is the integral of the radiative function F(x,s) and the dressed cross section $\sigma^{\text{dre}}(s(1-x)) \equiv \sigma^{\text{B}}(s(1-x))/|1-\Pi(s(1-x))|^2$ [20],

$$\sigma^{\text{obs}}(s) = \int_{0}^{x_{\text{m}}} F(x,s) \sigma^{\text{dre}}(s(1-x)) \, \mathrm{d}x$$
$$= \int_{0}^{x_{\text{m}}} F(x,s) \frac{\sigma^{\text{B}}(s(1-x))}{|1-\Pi(s(1-x))|^2} \, \mathrm{d}x, \qquad (1)$$

where $\sigma^{\rm B}(s)$ is the Born cross section and $1/|1-\Pi(s)|^2$ is the VP factor. The integral variable x=s'/s, where s'is the e⁺e⁻ center of mass energy squared after emitting ISR photons. The upper limit of the integral $x_{\rm m}=1-s_{\rm m}/s$, where $\sqrt{s_{\rm m}}$ is the production threshold of a specific channel.

The radiative function F(x,s) is expressed as

$$F(x,s) = x^{\beta-1}\beta(1+\delta') - \beta(1-\frac{1}{2}x) + \frac{1}{2}\beta^2(2-x)\ln\frac{1}{x} - \frac{1}{8}\beta^2\left(\frac{(1+3(1-x))^2}{x}\ln(1-x) - 6 + x\right)$$
(2)

with

$$\beta = \frac{2\alpha}{\pi} \left(\ln \frac{s}{m_{\rm e}^2} - 1 \right),\tag{3}$$

$$\delta' = \frac{\alpha}{\pi} \left(\frac{\pi^2}{3} - \frac{1}{2} \right) + \frac{3}{4} \beta + \beta^2 \left(\frac{9}{32} - \frac{\pi^2}{12} \right), \tag{4}$$

where α is the fine-structure constant and $m_{\rm e}$ is the mass of the electron.

To extract the Born cross section from the observed one, we define

$$1 + \delta(s) = \sigma^{\rm dre}(s) / \sigma^{\rm obs}(s) \tag{5}$$

as the ISR correction factor and factorize the Born cross section as

$$\sigma^{\rm B}(s) = (1 + \delta(s)) \frac{\sigma^{\rm obs}(s)}{1/|1 - \Pi(s)|^2}.$$
 (6)

3 Calculation of ISR correction factors

3.1 Methods to connect the data

To calculate the ISR correction factor, we need the full information of the observed cross section σ^{obs} dependence on the energy squared s, not only the discrete experimental data. Five methods to connect the observed cross sections at discrete energy points (the cross section

at the threshold is fixed to zero) are considered and listed below.

1) Linear interpolation, connecting the experimental data points with straight lines.

2) Cubic spline interpolation with natural boundary conditions¹⁾. The second derivatives at both ends are zero.

3) Cubic smoothing spline²).

4) B-spline interpolation of order three³).

5) B-spline with uniformly placed knots⁴⁾.

(Only the linear interpolation is considered for $e^+e^-\!\rightarrow\!D_s^{*+}D_s^{*-}$ and $D^*\bar{D}^*\pi.)$

In addition, BaBar and Belle have published the exclusive cross sections of some channels of charm production in e^+e^- annihilation at the energy region overlapping with that of CLEO-c. In order to make our results more reliable, for a given channel we combine the data of CLEO-c with those of BaBar or Belle and connect them with linear interpolation as an additional connection method, as illustrated in Fig. 1. To be specific, we consider the data of BaBar [10] for the channel $e^+e^- \rightarrow D^{*0}\bar{D}^0 + c.c$, Belle [12] for $D^0\bar{D}^0$, D^+D^- , Belle [13] for $D^{*+}D^- + c.c$., $D^{*+}D^{*-}$, and Belle [16] for $D_s^+D_s^-$, $D_s^{*+}D_s^- + c.c$. Since both BaBar and Belle obtain their results using the ISR method, we do not apply the ISR correction to their data.

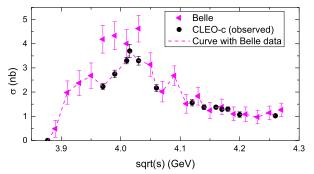


Fig. 1. (color online) Illustration of the additional linear connection curve (dashed line) for $e^+e^- \rightarrow D^{*0}\bar{D}^0$ +c.c., where the Belle data [13] and CLEO-c data are combined (only statistical errors shown here). This curve serves as the initial input of the ISR factor calculation for the additional connection method and is then updated within the iterative procedure described later in the text.

A comparison of the six curves for the channel $e^+e^- \rightarrow D^{*+}D^-+c.c.$ is shown in Fig. 2.

For the channel $e^+e^- \rightarrow D^0 \bar{D}^0$ and $e^+e^- \rightarrow D^+D^-$, the energy points, from $\sqrt{s} = 3.970$ to 4.260 GeV at which CLEO-c [18] experiment is performed, are far from the

¹⁾ pp = csape(x, y, 'second') in Matlab, http://mathworks.com/help/curvefit/csape.html

²⁾ pp = csaps(x, y) in Matlab, http://mathworks.com/help/curvefit/csaps.html

³⁾ pp = spapi(3, x, y) in Maltab, http://mathworks.com/help/curvefit/spapi.html

⁴⁾ values = spcrv([x; y], 3) in Matlab, http://mathworks.com/help/curvefit/spcrv.html

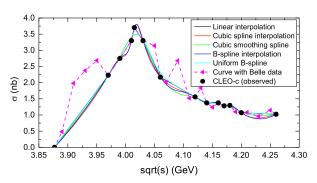


Fig. 2. (color online) The connection curves of the cross sections for $e^+e^- \rightarrow D^{*+}D^-+c.c.$. The Belle data are from Ref. [13].

production thresholds around 3.74 GeV. We use the experimental data from Belle [12] to fill the energy gap.

3.2 Iteration

The ISR correction factor is obtained in an iterative method via

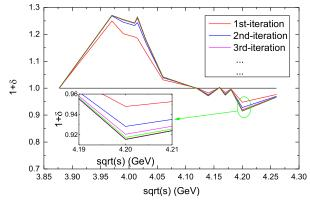
$$\sigma_{i+1}^{\text{obs}}(s) = \int_0^{x_{\text{m}}} F(x,s) \sigma_i^{\text{dre}}(s(1-x)) \, \mathrm{d}x, \qquad (7)$$

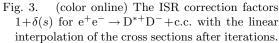
$$1 + \delta_{i+1}(s) = \sigma_i^{\text{dre}}(s) / \sigma_{i+1}^{\text{obs}}(s), \tag{8}$$

$$\sigma_{i+1}^{\text{dre}}(s) = (1 + \delta_{i+1}(s))\sigma^{\text{obs}}(s) \tag{9}$$

with $\sigma_0^{\text{dre}}(s) = \sigma^{\text{obs}}(s)$. The iteration is continued until the difference between the two consecutive results is smaller than the given upper limit, 1% of the statistical error of the observation. The results from the last iteration, denoted by $\sigma_f^{\text{dre}}(s)$ and $1+\delta_f(s)$, are regarded as the final dressed cross section and ISR correction factor, respectively.

For example, following the above iteration procedure, we get the ISR correction factors for $e^+e^- \rightarrow D^{*+}D^-+c.c.$ with the linear interpolation and the results converge quickly, as shown in Fig. 3.





4 Dressed cross sections

We can get the dressed cross sections simultaneously with the ISR correction factors from the observed cross sections via Eq. (9). Besides the connection methods, the errors of the observed cross sections also impact the obtained dressed cross sections. The systematic errors of the CLEO-c experiment are postulated to be the same percentage of the central values of the observed cross sections (Table III in Ref. [18]), which have no modification to the line shape and in turn the ISR correction factors. (For $e^+e^- \rightarrow D^0 \overline{D}^0$ and D^+D^- , the systematic errors should be treated in the same way as the statistical errors, since Belle data are involved and their systematic errors are independent of those of the CLEO-c data.) While considering the statistical errors of the observed cross sections which are independent between energy points, the line shape and the obtained dressed cross sections could be different. To investigate the effects of the statistical errors of the observation on the dressed cross sections, we perform samplings of the $\sigma_0^{\rm dre}(s)$ according to a Gaussian distribution at each energy point, where the mean value and the standard deviation of the Gaussian distribution are the central value and the statistical error of the observed cross section, respectively. (The negative cross sections from the samplings are discarded.) Following the iteration procedure with a certain connection method, we obtain the dressed cross sections for each sampling.

After 30,000 samplings we get a distribution of the dressed cross section at each energy point. We find that most results satisfy a Gaussian distribution, so the fitted mean and standard deviation are taken as the central value and the statistical error of the dressed cross section. However, at some energy point the observed cross section is so small that it is possible to get some sampled values which yield very small (going to zero during iterations) ISR factors or equivalently very small dressed cross sections. This also indicates that at these energy points all the observed events could be from ISR. For these results, if there is a small amount of $\sigma_{\rm f}^{\rm dre}(s)$ accumulating at zero, we ignore it and still try to fit the sampling results with Gaussian distributions (Fig. 4(a)), and if the accumulation at zero dominates, we try to estimate the upper limit for the dressed cross section (Fig. 4(b)).

Different results are obtained after applying the calculation procedure with different connection methods, denoted by $\sigma_i^{dre} = \alpha_i \pm \epsilon_{\text{sta},i}$ where α_i and $\epsilon_{\text{sta},i}$ are the central value and the statistical error respectively from the *i*-th connection method. As an example, the results with different connection methods for the channel e⁺e⁻ \rightarrow D^{*+}D⁻+c.c. are illustrated in Fig. 5. The final dressed cross section is expressed in the form of $\sigma^{dre} = \alpha \pm \epsilon_{\text{sta}} \stackrel{+\epsilon_{\text{sys}}^{\text{ISR}+}}{_{-\epsilon_{\text{sys}}}}$ (the systematic error of CLEO-c measurements is not included here) where the central value α and the statistical error ϵ_{sta} are from the linear interpolation method, and the systematic error $\epsilon_{\text{sys}}^{\text{ISR}\pm}$ is derived from the total error $\epsilon_{\text{tot}}^{\text{ISR}\pm}$ and the statistical error ϵ_{sta} by $\epsilon_{\text{sys}}^{\text{ISR}\pm} \equiv \sqrt{(\epsilon_{\text{tot}}^{\text{ISR}\pm})^2 - (\epsilon_{\text{sta}}^{\pm})^2}$. At each energy point the upper/lower value of the total error from the ISR correction is estimated by

$$\epsilon_{\text{tot}}^{\text{ISR+}} = \max(\{\alpha_i + \epsilon_{\text{sta},i} - \alpha\}), \quad (10)$$

$$\epsilon_{\text{tot}}^{\text{ISR}-} = \max(\{\alpha - \alpha_i + \epsilon_{\text{sta},i}\})$$
(11)

where $\max(\{x_i\})$ yields the maximum x_i . Note that $\epsilon_{\text{sys}}^{\text{ISR}\pm}$ is just an estimation of the uncertainty from the connection methods. For the simulation results described by the 90% upper confidence limit, we just take the biggest upper limit among these different connection

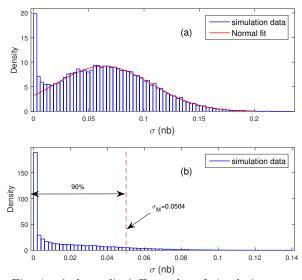


Fig. 4. (color online) Examples of simulation results not satisfying Gaussian distributions. It is acceptable to describe (a) with a truncated Gaussian distribution while for (b) we only estimate an upper limit.

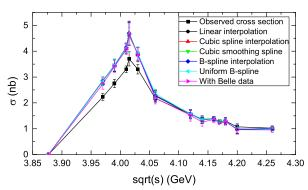


Fig. 5. (color online) The dressed cross sections from different connection methods for $e^+e^- \rightarrow D^{*+}D^-+c.c.$

methods as the result considering the systematic uncertainties from the correction methods.

5 VP factors and Born cross sections

To obtain the Born cross sections, we divide the dressed cross sections by the VP factors $1/|1-\Pi(s)|^2$, which are calculated in Ref. [19] and listed in Appendix . The obtained exclusive Born cross sections are shown in Fig. 6 and listed in Appendix .

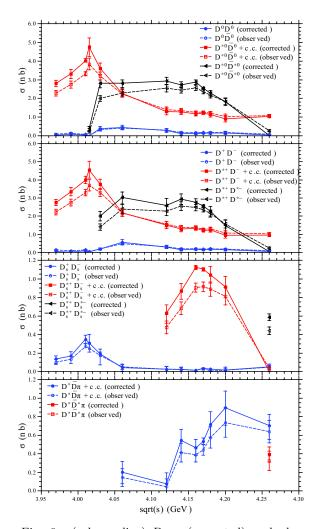


Fig. 6. (color online) Born (corrected) and observed cross sections for the exclusive open charm meson productions in e^+e^- annihilation with combined statistical and systematic (only $\epsilon_{\rm sys}^{\rm ISR\pm}$ for the corrected cross sections) errors.

Summing up all the exclusive cross sections in Fig. 6, we can obtained the inclusive Born cross section. At most of the energy points the exclusive results have symmetric statistical errors so the summing up is straight forward. For some energy points, part of the exclusive results have asymmetric statistical errors. In such cases, we also try to obtain the summed results through a toy MC method. We sum the exclusive cross sections after a certain sampling for each channel and get distributions for the summed cross section after the 30,000 samplings (see Section 4). These distributions are quite symmetric and can be fitted by a Gaussian distribution to yield the central value $\sigma_{\rm inc}^{\rm B}$ and the statistical error $\epsilon_{\rm sta,inc}^{\rm ISR}$. The systematic errors from ISR for the summation are all estimated by

$$\epsilon_{\rm sys,inc}^{\rm ISR\pm} = \sqrt{\sum_{i} (\epsilon_{\rm sys,i}^{\rm ISR\pm})^2}, \qquad (12)$$

assuming the systematic errors of different exclusive channels are independent, where *i* is the index of exclusive channels. As mentioned in Section 4, the systematic errors of the original measurement are assumed to be the same percentage of the central values within a certain channel. For the Born cross section, the same percentage of the central values are taken directly as part of the systematic errors for this channel, denoted by $\epsilon_{\text{sys},i}^{\text{CLEOc}}$. Assuming that this part of systematic errors for different

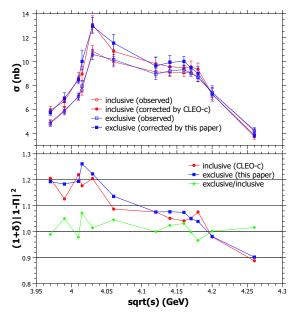


Fig. 7. (color online) Comparison between the radiative correction performed by CLEO-c and this study. The "exclusive" curves represent the summation of exclusive cross sections. In Ref. [18], the total charm cross sections determined by summing up the exclusive measurements (blue dashed line) and by inclusive charm counting method (red dashed line) are not exactly the same. It is therefore clearer to compare the nominal overall radiative correction factors, shown in the second figure here.

channels are independent, they are summed up in the same way as Eq.(12) to yield this part of the systematic error of the inclusive Born cross section, denoted by $\epsilon_{\rm sys,inc}^{\rm CLEOc}$. Putting what we obtained above together, we get the final results for the inclusive Born cross section for $\rm e^+e^-$ annihilation into open charm final states, which are listed in Appendix .

A comparison between the inclusive Born cross section obtained by this study and by CLEO-c is illustrated in Fig. 7. The top figure shows the cross sections and the bottom one shows the differences between the nominal overall radiative correction factors $(1+\delta)|1-\Pi|^2 = \sigma^{\rm B}/\sigma^{\rm obs}$. No significant difference is observed. In principle, it is more reasonable to obtain the inclusive cross section by summing up the exclusive ones because by treating each channel separately, the individual open-charm production thresholds and different exclusive cross section line shapes can be implemented in the ISR correction.

6 Summary and discussion

In summary, we have obtained the Born cross sections for charm production in e⁺e⁻ annihilation after correcting the observed cross sections measured by the CLEO-c experiment for initial state radiation and vacuum polarization. A Monte Carlo sampling method is used to estimate the uncertainty of the corrected cross sections caused by the original statistical errors. The uncertainty from the connection of the observations at discrete energy points is estimated with different connection methods when we determine the errors of the Born cross sections and regarded as a part of the systematic error. It turns out that such systematic errors are of the same order of magnitude as the statistical errors. In addition, we make our results more reliable by taking the corresponding data obtained by the Belle and BaBar collaborations into consideration.

The Born cross sections for the exclusive open charm meson productions in e^+e^- annihilation, which are from the observations at CLEO-c corrected for ISR and VP effects, can provide more conventional information to determine the relative decay strength into different charm mesons for the charmonium(-like) states in the open charm region and can be easily compared or combined with the results from other experiments. Besides, the summation of the radiatively corrected exclusive cross sections, which is more reliable than that obtained by correcting the observed inclusive cross section directly, can be used in the calculation of the anomalous magnetic moment of muon g-2 and the vacuum polarization factor $1/|1-\Pi(s)|^2$.

Appendix A

Inclusive Born cross sections and vacuum polarization factors

Table A1. Inclusive Born cross sections and VP factors (from Ref. [19]) at the 13 energy points. σ_{inc}^{B} is the inclusive Born cross section. The following four columns are different types of errors of the inclusive Born cross section defined in the text. The last column is the VP factor.

$\sqrt{s}/{ m GeV}$	$\sigma^{\rm B}_{ m inc}/{ m nb}$	$\epsilon_{ m sta,inc}^{ m ISR}/ m nb$	$\epsilon_{ m sys,inc}^{ m ISR+}/ m nb$	$\epsilon_{ m sys,inc}^{ m ISR-}/ m nb$	$\epsilon_{\rm sys,inc}^{\rm CLEOc}/{\rm nb}$	$1/ 1-\Pi(s) ^2$
3.970	5.73	0.24	0.25	0.25	0.14	1.0480 ± 0.0009
3.990	6.92	0.32	0.35	0.37	0.17	1.0472 ± 0.0008
4.010	8.45	0.20	0.26	0.22	0.20	1.0445 ± 0.0008
4.015	9.99	0.64	0.71	0.70	0.23	1.0448 ± 0.0008
4.030	12.96	0.50	0.52	0.59	0.25	1.0492 ± 0.0008
4.060	11.54	0.48	0.56	0.56	0.23	1.0517 ± 0.0009
4.120	9.64	0.47	0.55	0.49	0.20	1.0508 ± 0.0007
4.140	9.93	0.41	0.44	0.44	0.22	1.0524 ± 0.0007
4.160	10.01	0.29	0.29	0.33	0.22	1.0527 ± 0.0007
4.170	9.48	0.09	0.10	0.13	0.20	1.0546 ± 0.0007
4.180	8.99	0.40	0.40	0.41	0.20	1.0553 ± 0.0007
4.200	7.29	0.49	0.50	0.60	0.17	1.0564 ± 0.0007
4.260	3.81	0.19	0.21	0.21	0.15	1.0521 ± 0.0006

Exclusive Born cross sections

Table A2. The Born cross sections for final states consisting of two neutral non-strange charm mesons. The first error of each cross section is statistical and the second is systematic (ϵ_{sys}^{ISR}). The upper limits are at 90% confidence level.

\sqrt{s}/GeV	$\sigma^{ m B}({ m D}^0ar{ m D}^0)/{ m nb}$	$\sigma^{\rm B}({\rm D}^{*0}{\rm ar D}^0+{\rm c.c.})/{\rm nb}$	$\sigma^{\mathrm{B}}(\mathrm{D}^{*0}\bar{\mathrm{D}}^{*0})/\mathrm{nb}$
3.970	< 0.033	$2.800 \pm 0.165^{+0.020}_{-0.001}$	
3.990	$0.076 \pm 0.056^{+0.001}_{-0.072}$	$3.319 \pm 0.218^{+0.091}_{-0.130}$	
4.010	< 0.044	$4.007 \pm 0.032^{+0.118}_{-0.035}$	
4.015	< 0.005	$4.752 \pm 0.442 \substack{+0.212 \\ -0.253}$	$0.377 \pm 0.132 ^{+0.001}_{-0.028}$
4.030	$0.385 \pm 0.102^{+0.040}_{-0.075}$	$3.605 \pm 0.262^{+0.114}_{-0.156}$	$2.813 \pm 0.178^{+0.001}_{-0.165}$
4.060	$0.443 \pm 0.100 \substack{+0.073 \\ -0.072}$	$2.268 \pm 0.199 \substack{+0.161 \\ -0.001}$	$2.817 \pm 0.179 \substack{+0.001 \\ -0.149}$
4.120	$0.283 \pm 0.091 \substack{+0.046 \\ -0.061}$	$1.296 \pm 0.173^{+0.075}_{-0.001}$	$2.929 \pm 0.198 \substack{+0.001 \\ -0.001}$
4.140	$0.114 \pm 0.057^{+0.024}_{-0.072}$	$1.280\pm0.142^{+0.057}_{-0.001}$	$2.725 \pm 0.164^{+0.033}_{-0.024}$
4.160	$0.120 \pm 0.041^{+0.001}_{-0.052}$	$1.171 \pm 0.098^{+0.040}_{-0.001}$	$2.874 \pm 0.118^{+0.001}_{-0.056}$
4.170	$0.139 \pm 0.016^{+0.001}_{-0.021}$	$1.217 \pm 0.033 \substack{+0.026 \\ -0.076}$	$2.546 \pm 0.035^{+0.018}_{-0.030}$
4.180	$0.144 \pm 0.058 \substack{+0.001 \\ -0.032}$	$1.134 \pm 0.135^{+0.040}_{-0.001}$	$2.280 \pm 0.153 \substack{+0.001 \\ -0.047}$
4.200	$0.149 \pm 0.075 \substack{+0.012 \\ -0.033}$	$0.906 \pm 0.170 \substack{+0.060 \\ -0.001}$	$1.831 \pm 0.193 \substack{+0.001 \\ -0.062}$
4.260	$0.036\pm0.024^{+0.006}_{-0.024}$	$1.038\pm0.077^{+0.087}_{-0.029}$	< 0.006

Table A3.	The Born cross sections for final states consisting of two charged non-strange mesons. The first error of
each cros	is section is statistical and the second is systematic (ϵ_{sys}^{ISR}). The upper limits are at 90% confidence level.

\sqrt{s}/GeV	$\sigma^{ m B}({ m D^+D^-})/{ m nb}$	$\sigma^{\rm B}({\rm D}^{*+}{\rm D}^-{+{\rm c.c.}})/{\rm nb}$	$\sigma^{\rm B}({\rm D}^{*+}{\rm D}^{*-})/{\rm nb}$
3.970	$0.048 \pm 0.040^{+0.001}_{-0.025}$	$2.743 \pm 0.162 \substack{+0.049 \\ -0.020}$	
3.990	$0.017 \pm 0.030^{+0.022}_{-0.001}$	$3.343 \pm 0.219^{+0.088}_{-0.067}$	
4.010	$0.090 \pm 0.033^{+0.001}_{-0.069}$	$3.985 \pm 0.186^{+0.107}_{-0.001}$	
4.015	< 0.035	$4.545 \pm 0.427^{+0.210}_{-0.133}$	
4.030	$0.190 \pm 0.052^{+0.031}_{-0.028}$	$3.769 \pm 0.260^{+0.037}_{-0.134}$	$2.007 \pm 0.245^{+0.069}_{-0.098}$
4.060	$0.558 \pm 0.079^{+0.111}_{-0.057}$	$2.183 \pm 0.194 \substack{+0.183 \\ -0.001}$	$3.034 \pm 0.298 \substack{+0.018 \\ -0.210}$
4.120	$0.291 \pm 0.066^{+0.088}_{-0.038}$	$1.506 \pm 0.174^{+0.055}_{-0.001}$	$2.593 \pm 0.296 \substack{+0.238 \\ -0.107}$
4.140	$0.146 \pm 0.043^{+0.022}_{-0.034}$	$1.291 \pm 0.138 ^{+0.072}_{-0.060}$	$2.940 \pm 0.274 \substack{+0.104 \\ -0.103}$
4.160	$0.164 \pm 0.031^{+0.019}_{-0.015}$	$1.331 \pm 0.098^{+0.001}_{-0.025}$	$2.762 \pm 0.190^{+0.001}_{-0.140}$
4.170	$0.141 \pm 0.014^{+0.013}_{-0.010}$	$1.205\pm0.032^{+0.041}_{-0.034}$	$2.566 \pm 0.043^{+0.001}_{-0.032}$
4.180	$0.169 \pm 0.041^{+0.018}_{-0.015}$	$1.241 \pm 0.128 ^{+0.042}_{-0.001}$	$2.260 \pm 0.256^{+0.001}_{-0.054}$
4.200	$0.148 \pm 0.051^{+0.021}_{-0.022}$	$0.942 \pm 0.161 \substack{+0.057 \\ -0.028}$	$1.482 \pm 0.300 \substack{+0.001 \\ -0.319}$
4.260	$0.048 \pm 0.018 \substack{+0.006 \\ -0.046}$	$0.954 \pm 0.071 \substack{+0.093 \\ -0.049}$	< 0.038

\sqrt{s}/GeV	$\sigma^{\rm B}({ m D_s^+D_s^-})/{ m nb}$	$\sigma^{\rm B}({ m D_s^{*+}D_s^{-}})/{ m nb}$	$\sigma^{\rm B}({\rm D_s^{*+}D_s^{*-}})/{\rm nb}$
3.970	$0.136 \pm 0.035^{+0.001}_{-0.031}$		
3.990	$0.168 \pm 0.043^{+0.015}_{-0.067}$		
4.010	$0.349 \pm 0.042^{+0.001}_{-0.025}$		
4.015	$0.308 \pm 0.092^{+0.012}_{-0.034}$		
4.030	$0.191 \pm 0.052^{+0.007}_{-0.107}$		
4.060	$0.043 \pm 0.032 \substack{+0.009 \\ -0.020}$		
4.120	$0.026\pm0.029^{+0.010}_{-0.001}$	$0.630\pm0.085^{+0.020}_{-0.066}$	
4.140	$0.023 \pm 0.025 \substack{+0.006 \\ -0.001}$	$0.867 \pm 0.082 \substack{+0.015 \\ -0.026}$	
4.160	< 0.014	$1.125 \pm 0.018 \substack{+0.001 \\ -0.017}$	
4.170	$0.034 \pm 0.005^{+0.001}_{-0.016}$	$1.104 \pm 0.017 \substack{+0.002 \\ -0.011}$	
4.180	< 0.027	$1.042 \pm 0.087 \substack{+0.001 \\ -0.015}$	
4.200	$0.017 \pm 0.026 ^{+0.015}_{-0.001}$	$0.914 \pm 0.114 \substack{+0.001 \\ -0.034}$	
4.260	$0.051 \pm 0.027 \substack{+0.008 \\ -0.041}$	< 0.001	0.585 ± 0.036

Table A4. The Born cross sections for final states consisting of two strange charm mesons. The first error of each cross section is statistical and the second is systematic (ϵ_{sys}^{ISR}). The upper limits are at 90% confidence level. The systematic error (ϵ_{sys}^{ISR}) for $e^+e^- \rightarrow D_s^{++}\bar{D}_s^{*-}$ is not estimated so only the statistical one is presented.

Table A5. The Born cross sections for final states consisting of two charm mesons and an extra pion. The first error of each cross section is statistical and the second is systematic (ϵ_{sys}^{ISR}). The systematic error (ϵ_{sys}^{ISR}) for $e^+e^- \rightarrow D^*\bar{D}^*\pi$ is not estimated so only the statistical one is presented.

\sqrt{s}/GeV	$\sigma^{\rm B}({\rm D}^{*}{ar{ m D}}\pi{+}{ m c.c.})/{ m nb}$	$\sigma^{ m B}({ m D}^{*}ar{ m D}^{*}\pi)/{ m nb}$
4.060	$0.201 \pm 0.114^{+0.001}_{-0.048}$	
4.120	$0.076 \pm 0.090^{+0.076}_{-0.050}$	
4.140	$0.544 \pm 0.121^{+0.001}_{-0.052}$	
4.160	$0.464 \pm 0.084 \substack{+0.034 \\ -0.001}$	
4.170	$0.532 \pm 0.032^{+0.016}_{-0.001}$	
4.180	$0.714 \pm 0.135^{+0.029}_{-0.001}$	
4.200	$0.895 \pm 0.179 \substack{+0.001 \\ -0.057}$	
4.260	$0.703 \pm 0.120 \substack{+0.001 \\ -0.090}$	0.393 ± 0.082

References

- 1 C. Z. Yuan et al (Belle Collaboration), Phys. Rev. Lett., **99**: 182004 (2007) [arXiv:0707.2541 [hep-ex]]
- 2 M. Ablikim et al (BESIII Collaboration), Phys. Rev. Lett., 114(9): 092003 (2015) [arXiv:1410.6538 [hep-ex]]
- 3 B. Aubert et al (BaBar Collaboration), Phys. Rev. Lett., 95: 142001 (2005) [hep-ex/0506081]
- 4 B. Aubert et al (BaBar Collaboration), Phys. Rev. Lett., 98: 212001 (2007) [hep-ex/0610057]
- 5 X. L. Wang et al (Belle Collaboration), Phys. Rev. Lett., 99: 142002 (2007) [arXiv:0707.3699 [hep-ex]]
- G. Pakhlova et al (Belle Collaboration), Phys. Rev. Lett., 101: 172001 (2008) [arXiv:0807.4458 [hep-ex]]
- 7 E. Eichten et al, Phys. Rev. D, bf 17: 3090 (1978); 21: 203 (1980); S. Godfrey and N. Isgur, Phys. Rev. D, bf 32: 189 (1985)
- 8 H. X. Chen, W. Chen, X. Liu, and S. L. Zhu, Phys. Rep. 639: 1 (2016)
- 9 B. Aubert et al (BaBar Collaboration), Phys. Rev. D, 76: 111105 (2007) [hep-ex/0607083]
- 10 B. Aubert et al (BaBar Collaboration), Phys. Rev. D, 79:

092001 (2009) [arXiv:0903.1597 [hep-ex]]

- 11 P. del Amo Sanchez et al (BaBar Collaboration), Phys. Rev. D, 82: 052004 (2010) [arXiv:1008.0338 [hep-ex]]
- 12 G. Pakhlova et al (Belle Collaboration), Phys. Rev. D, 77: 011103 (2008) [arXiv:0708.0082 [hep-ex]]
- 13 K. Abe et al (Belle Collaboration), Phys. Rev. Lett., **98**: 092001 (2007) [hep-ex/0608018]
- 14 G. Pakhlova et al (Belle Collaboration), Phys. Rev. Lett., 100: 062001 (2008) [arXiv:0708.3313 [hep-ex]]
- 15 G. Pakhlova et al (Belle Collaboration), Phys. Rev. D, 80: 091101 (2009) [arXiv:0908.0231 [hep-ex]]
- 16 G. Pakhlova et al (Belle Collaboration), Phys. Rev. D, 83: 011101 (2011) [arXiv:1011.4397 [hep-ex]]
- 17 V. Zhukova et al (Belle Collaboration), arXiv:1707.09167 [hep-ex]
- 18 D. Cronin-Hennessy et al (CLEO Collaboration), Phys. Rev. D, 80: 072001 (2009) [arXiv:0801.3418 [hep-ex]]
- 19 http://www-com.physik.hu-berlin.de/ fjeger/alphaQEDc17.tar. gz
- 20 E. A. Kuraev and V. S. Fadin, Sov. J. Nucl. Phys., 41: 466 (1985) [Yad. Fiz. 41: 733 (1985)]