α decay properties of ²⁹⁷Og within the two-potential approach *

Jun-Gang Deng(邓军刚)¹ Jun-Hao Cheng(程俊皓)¹ Bo Zheng(郑波)^{1;1)} Xiao-Hua Li(李小华)^{1,2,3;2)}

Abstract: The α decay half-life of the unknown nucleus 297 Og is predicted within the two-potential approach, and α preformation probabilities of 64 odd-A nuclei in the region of proton numbers 82 < Z < 126 and neutron numbers 152 < N < 184, from 251 Cf to 295 Og, are extracted. In addition, based on the latest experimental data, a new set of parameters for α preformation probabilities considering the shell effect and proton-neutron interaction are obtained. The predicted α decay half-life of 297 Og is 0.16 ms within a factor of 4.97. The predicted spin and parity of the ground states for 269 Sg, 285 Fl and 293 Lv are $3/2^+$, $3/2^+$ and $5/2^+$, respectively.

Keywords: α decay, ²⁹⁷Og, α preformation probability, two-potential approach

PACS: 21.60.Gx, 23.60.+e, 21.10.Tg **DOI:** 10.1088/1674-1137/41/12/124109

1 Introduction

For several decades, the synthesis of superheavy nuclei has been a hot area of research in nuclear physics. Experimentally, elements 107-112 have been synthesized in cold-fusion reactions at the separator for heavy-ion products (SHIP) facility at the GSI Helmholtz Centre for Heavy Ion Research in Germany [1–3]. Through hot-fusion reactions between ⁴⁸Ca beams and radioactive actinide targets, elements 113-118 have been synthesized [4–9]. In the future, the synthesis of ²⁹⁷Og is expected to happen via the reaction ²⁴⁹Cf+⁴⁸Ca \rightarrow ²⁹⁷Og at the Flerov Laboratory of Nuclear Reactions (FLNR) in Dubna, Russia [3]. If the experiment succeeds, ²⁹⁷Og will be the nucleus with the largest number of neutrons observed, 179, and the closest to predicted neutron number N=184 shell closure [10, 11].

Spontaneous fission and α decay are the two main decay modes of superheavy nuclei. For superheavy nuclei around Rf, spontaneous fission is a stronger candidate than α decay [12]. For the majority of recently synthesized proton-rich superheavy nuclei, α decay is the dominant decay mode because shell closure makes the superheavy nuclei stable against spontaneous fission [12]. Recently, Bao et al. also predicted that the decay mode

of 297 Og is α decay [13]. α decay, as an important tool to study superheavy nuclei, provides abundant information about the nuclear structure and stability of superheavy nuclei. There are many theoretical models used to study α decay, including the fission-like model, shell model, cluster model, and so on [14–23]. The two-potential approach (TPA) [24, 25] was initially put forward to investigate quasi-stationary problems. Recently, it has been widely used to deal with α decay [26–33]. In our previous works [29–33], we adopted the TPA to systematically study α decay half-lives of even-even, odd-A and doubly-odd nuclei, and the calculations could reproduce the experimental data well.

The aim of this work is to predict the α decay half-life $T_{1/2}$ of ²⁹⁷Og. Because $T_{1/2}$ is sensitive to α decay energy Q_{α} , how to select a precise Q_{α} is one of the key questions in predicting $T_{1/2}$ for ²⁹⁷Og. Theoretical predictions of Q_{α} for superheavy nuclei are performed using the following mass models: Möller et al. (FRDM) [34], Duflo and Zuker (DZ) [35], Nayak and Satpathy (INM) [36], Wang and Liu (WS3+) [37], Wang et al. (WS4+) [38, 39], Muntian et al. (HN) [40, 41], Kuzmina et al. (TCSM) [42], Goriely et al. (HFB31) [43], and Liran et al. (SE) [44]. It is found that the WS3+ model [37] is the most accurate in reproducing the experimental Q_{α}

¹ School of Nuclear Science and Technology, University of South China, Hengyang 421001, China

² Cooperative Innovation Center for Nuclear Fuel Cycle Technology & Equipment, University of South China, Hengyang 421001, China

³ Key Laboratory of Low Dimensional Quantum Structures and Quantum Control, Hunan Normal University, Changsha 410081, China

Received 15 July 2017, Revised 19 September 2017

^{*} Supported by National Natural Science Foundation of China (11205083, 11505100), Construct Program of the Key Discipline in Hunan Province, the Research Foundation of Education Bureau of Hunan Province, China (15A159), the Natural Science Foundation of Hunan Province, China (2015JJ3103, 2015JJ2121), the Innovation Group of Nuclear and Particle Physics in USC, the Shandong Province Natural Science Foundation, China (ZR2015AQ007) and Hunan Provincial Innovation Foundation For Postgraduate (CX2017B536)

¹⁾ E-mail: $zhengbo_usc@163.com$

²⁾ E-mail: lixiaohuaphysics@126.com

^{©2017} Chinese Physical Society and the Institute of High Energy Physics of the Chinese Academy of Sciences and the Institute of Modern Physics of the Chinese Academy of Sciences and IOP Publishing Ltd

of superheavy nuclei [45, 46]. To accurately predict the half-life of 297 Og, we systematically investigate α preformation probabilities of 64 odd-A nuclei with 82 < Z < 126 and 152 < N < 184, from 251 Cf to 295 Og, within TPA. The α decay energy and half-lives are taken from the latest evaluated nuclear properties table NUBASE2016 [47] and evaluated atomic mass table AME2016 [48, 49], except for Q_{α} of 297 Og, which is taken from WS3+ [37].

This article is organized as follows. In Section 2, the theoretical framework for calculating α decay half-life is briefly described. The detailed calculations and discussions are presented in Section 3. Finally, a summary is given in Section 4.

2 Theoretical framework

In the TPA, the total interaction potential V(r), between the α particle and daughter nucleus, is composed of the nuclear potential $V_{\rm N}(r)$, Coulomb potential $V_{\rm C}(r)$ and centrifugal potential $V_{\rm I}(r)$. It can be expressed as

$$V(r) = V_{\rm N}(r) + V_{\rm C}(r) + V_{l}(r).$$
 (1)

The nuclear potential is determined within a two-body model. It is assumed that the α particle is preformed at the surface of the parent nucleus and that the strong attractive nuclear interaction can be approximately replaced by a square well potential [32, 50]. In the present work we choose a type of cosh parametrized form for the nuclear potential, which is obtained by analyzing experimental data of α decay [51] and is expressed as

$$V_{\rm N}(r) = -V_0 \frac{1 + \cosh(R/a_0)}{\cosh(r/a_0) + \cosh(R/a_0)}, \tag{2}$$

where V_0 and a_0 are the depth and diffuseness of the nuclear potential. In our previous work [29], we obtained a set of isospin dependent parameters, a_0 =0.5958 fm and V_0 =192.42+31.059 $\frac{N_d-Z_d}{A_d}$ MeV, where N_d , Z_d and A_d are the neutron, proton and mass number of the daughter nucleus, respectively. R, the nuclear potential sharp radius, is calculated empirically within the nuclear droplet model and proximity energy [16] with the mass number of the parent nucleus, A, and is expressed as

$$R = 1.28A^{1/3} - 0.76 + 0.8A^{-1/3}$$
. (3)

The Coulomb potential $V_{\rm C}(r)$, obtained under the assumption of a uniformly charged sphere with radius R, is expressed as

$$V_{\rm C}(r) = \begin{cases} \frac{Z_{\rm d} Z_{\alpha} e^2}{2R} \left[3 - \left(\frac{r}{R}\right)^2 \right], \ r < R, \\ \frac{Z_{\rm d} Z_{\alpha} e^2}{r}, \qquad r > R, \end{cases} \tag{4}$$

where $Z_{\alpha}=2$ represents the proton number of the α particle. In the present work, we employ the Langer modified centrifugal barrier for $V_l(r)$, because $l(l+1) \rightarrow (l+1/2)^2$ is a

necessary correction for one-dimensional problems [52]. It can be calculated by

$$V_l(r) = \frac{\hbar^2 (l+1/2)^2}{2\mu r^2},\tag{5}$$

where $\mu = \frac{m_{\rm d} m_{\alpha}}{m_{\rm d} + m_{\alpha}}$ denotes the reduced mass between the preformed α particle and daughter nucleus, with $m_{\rm d}$ and m_{α} being the mass of the daughter nucleus and α particle, respectively. l is the orbital angular momentum taken away by the α particle. l = 0 for favored α decays, while $l \neq 0$ for unfavored decays. Based on the conservation law of angular momentum [53], the minimum angular momentum $l_{\rm min}$ taken away by the α particle can be obtained by

$$l_{\min} = \begin{cases} \Delta_{j}, & \text{for even } \Delta_{j} \text{ and } \pi_{p} = \pi_{d}, \\ \Delta_{j} + 1, \text{ for even } \Delta_{j} \text{ and } \pi_{p} \neq \pi_{d}, \\ \Delta_{j}, & \text{for odd } \Delta_{j} \text{ and } \pi_{p} \neq \pi_{d}, \\ \Delta_{j} + 1, \text{ for odd } \Delta_{j} \text{ and } \pi_{p} = \pi_{d}, \end{cases}$$
(6)

where $\Delta_j = |j_p - j_d|$, j_p , π_p , j_d , π_d represent spin and parity values of the parent and daughter nuclei, respectively.

The α decay half-life $T_{1/2}$, an important indicator for nuclear stability, is calculated by the decay width Γ or decay constant λ and expressed as

$$T_{1/2} = \frac{\hbar \ln 2}{\Gamma} = \frac{\ln 2}{\lambda}.\tag{7}$$

In framework of the TPA, Γ can be given by

$$\Gamma = \frac{\hbar^2 P_{\alpha} F P}{4\mu},\tag{8}$$

where P is the penetration probability, namely the Gamow factor, obtained by the Wentzel-Kramers-Brillouin (WKB) method and expressed as

$$P = \exp\left(-2\int_{r_2}^{r_3} k(r) dr\right),\tag{9}$$

where $k(r) = \sqrt{\frac{2\mu}{\hbar^2}|Q_{\alpha} - V(r)|}$ denotes the wave number of the α particle. r is the center of mass distance between the preformed α particle and the daughter nucleus. r_2 , r_3 and following r_1 are the classical turning points. They satisfy conditions $V(r_1) = V(r_2) = V(r_3) = Q_{\alpha}$. The normalized factor F, denoting the assault frequency of the α particle, can be obtained by

$$F \int_{r_1}^{r_2} \frac{1}{2k(r)} \mathrm{d}r = 1. \tag{10}$$

On account of the complicated structure of quantum many-body systems, there are few works [21, 54–57] studying α preformation probabilities P_{α} from the viewpoint of microscopic theory. Phenomenologically, the α preformation probability P_{α} is extracted by

$$P_{\alpha} = P_0 \frac{T_{1/2}^{\text{cal}}}{T_{1/2}^{\text{exp}}},\tag{11}$$

where $T_{1/2}^{\rm exp}$ denotes experimental half-life. $T_{1/2}^{\rm cal}$ represents the calculated α decay half-life based on the assumption $P_{\alpha}=P_{0}$. In accordance with the calculations by adopting the density-dependent cluster model (DDCM) [58], P_{0} is 0.43 for even-even nuclei, 0.35 for odd-A nuclei, and 0.18 for doubly-odd nuclei. In the present work, P_{0} is 0.35. Recently, the variation tendency of P_{α} can be estimated by an analytic formula [29, 31, 32, 59, 60], which is considered the nuclear shell structure and proton-neutron interaction, and expressed as

$$\log_{10} P_{\alpha} = a + b(Z - Z_1)(Z_2 - Z) + c(N - N_1)$$

$$\times (N_2 - N) + dA + e(Z - Z_1)(N - N_1), (12)$$

where Z (N) denotes the proton (neutron) number of the parent nucleus. Z_1 (N_1) and Z_2 (N_2) denote the proton (neutron) magic numbers with $Z_1 < Z < Z_2$ and $N_1 < N < N_2$.

3 Results and discussion

In our previous works [29–33], we found that the behavior of α preformation probabilities of the same kinds of nuclei (even-even nuclei, odd-A nuclei and doubly-odd nuclei) in the same region, which is divided by the magic numbers of proton and neutron, can be described by Eq. (12). For the purpose of a precise prediction for ²⁹⁷Og, we systematically study all 64 odd-A nuclei including odd Z, even N (odd-even) and even Z, odd N (even-odd) nuclei in the same region as ²⁹⁷Og, from ²⁵¹Cf to ²⁹⁵Og. For the odd-A nuclei, excitation of a single nucleon causes high-spin isomers. Our previous studies [30, 33] indicate that both ground and isomeric states can be treated in a unified way for α decay parent and daughter nuclei.

 l_{\min} is an important input for calculating $T_{1/2}$, and can be calculated by Eq. (6). However, we do not know the spin and parity values of parent nuclei and/or daughter nuclei for α decay of ²⁷¹Sg, ²⁷¹Bh, ²⁷³Hs and so on. In the present work, the minimum angular momenta are taken as approximately $l_{\min} = 0$ for those α decays. To verify whether this assumption is right or not, we plot the logarithm deviation between $T_{1/2}^{\text{pre}}$ and $T_{1/2}^{\text{exp}}$ for those nuclei in Fig. 1, where $T_{1/2}^{\text{pre}} = \frac{P_0 T_{1/2}^{\text{cal}}}{P_{\alpha}^*}$, with P_{α}^* obtained by Eq. (12) and parameters in Table 1 as well as $T_{1/2}^{\text{cal}}$ taking $P_{\alpha} = P_0$. From Fig. 1, the values of $\log_{10} T_{1/2}^{\text{pre}} - \log_{10} T_{1/2}^{\text{exp}}$ are, on the whole, around 0. This indicates that the spin and parity of the ground states for those nuclei and their daughter nuclei may be equal. Therefore, the spin and parity of the ground states for ²⁶⁹Sg, ²⁸⁵Fl, and ²⁹³Lv may be $3/2^+$, $3/2^+$ and $5/2^+$, respectively. For 271 Bh, 275 Hs, $^{281}\mathrm{Ds^m}$ and $^{295}\mathrm{Og}$, there are large deviations between the predictions and experimental data. This indicates that the spin and parity of the ground states for the above four nuclei and their daughter nuclei are potentially different.

In the following, we calculate α decay half-lives with $P_{\alpha} = P_0$ and extract the corresponding P_{α} using Eq. (11). Then, we fit all the P_{α} based on Eq. (12) and extract relevant parameters given in Table 1, in the region $82 < Z \le 126$ and $152 < N \le 184$, $Z_1 = 82$, $Z_2 = 126$, $N_1=152, N_2=184$. In our previous work [32], we have obtained a set of parameters for this region. The standard deviation $\sigma_{\text{pre}} = \sqrt{\sum (\log_{10} T_{1/2}^{\text{pre}} - \log_{10} T_{1/2}^{\text{exp}})^2/n}$ denotes deviations of α decay half-life between predictions considering α preformation probability correction and experimental data for those 64 odd-A nuclei. The value of $\sigma_{\rm pre}$ drops from 0.739 when the parameters are taken from Ref. [32] to 0.696 using the new parameters, which indicates that predictions adopting new parameters are improved by $\frac{0.739-0.696}{0.739}$ = 5.82%. The standard deviation $\sigma_{\rm cal} = \sqrt{\sum (\log_{10} T_{1/2}^{\rm cal} - \log_{10} T_{1/2}^{\rm exp})^2/n}$ between the calculated $T_{1/2}$ with $P_{\alpha} = P_0$ and experimental ones for those 64 odd-A nuclei is 1.177. Hence, by adopting P_{α}^* , considering the shell effect and proton-neutron interaction, the standard deviation reduces by $\frac{1.177-0.696}{1.177}$ = 40.87%.

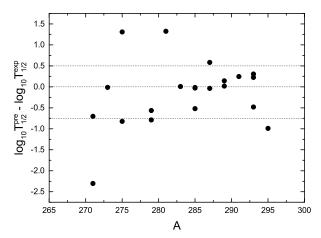


Fig. 1. The logarithmic differences between $T_{1/2}^{\rm pre}$ and $T_{1/2}^{\rm exp}$ for α decay, where the spin and parity of parent and/or daughter nuclei are unknown and we assume $l_{\rm min}\!=\!0$.

Table 1. The parameters of P_{α}^{*} for odd-A nuclei from $82 < Z \le 126$ and $152 < N \le 184$.

\overline{a}	b	c	d	e
15.4694	-0.0054	-0.0014	-0.0546	0.0019

The detailed calculations are given in Table 2. In this table, the first four columns are the α transition, α decay energy, spin-parity transformation and minimum orbital angular momentum l_{\min} taken away by the α particle, respectively. The fifth, sixth and seventh columns are the experimental half-life $T_{1/2}^{\exp}$, calculated half-life $T_{1/2}^{\operatorname{cal}}$ by TPA with $P_{\alpha} = P_0$ and extracted α preformation

probability P_{α} with Eq. (11), respectively. The last two ones are α preformation probability P_{α}^{*} , and predicted α decay half-lives $T_{1/2}^{\rm pre}$. From Table 2, we find that for some nuclei, such as $^{255}{\rm Md}$, $^{271}{\rm Sg}$, $^{271}{\rm Bh}$, $^{273}{\rm Ds^m}$, $^{279}{\rm Ds}$, $^{281}{\rm Ds}$ and so on, the extracted P_{α} are especially small. For the case of $^{271}{\rm Sg}$, $^{271}{\rm Bh}$ and $^{279}{\rm Ds}$, the reason is that our assumptions of $l_{\rm min}=0$ may be inappropriate. For $^{255}{\rm Md}$, $^{273}{\rm Ds^m}$ and $^{281}{\rm Ds}$, the uncertain and/or estimated spin and parity may be inaccurate. The inaccuracy $l_{\rm min}$ might cause the great differences between $T_{1/2}^{\rm exp}$ and $T_{1/2}^{\rm cal}$ as well as smaller P_{α} . The experimental data and predicted results are plotted logarithmically in Fig. 2. From this figure, we can see that the predicted half-lives can reproduce the experimental data well. More intuitively, we

plot the difference between the logarithms of predictions and experimental data in Fig. 3. From this figure, we can clearly see that the values of $\log_{10}T_{1/2}^{\rm pre}-\log_{10}T_{1/2}^{\rm exp}$ are mainly around zero, indicating that our predictions are in good agreement with the experimental data. Therefore, extending our study to predict the α decay half-life and α preformation probability of nucleus ²⁹⁷Og may be believable. Then we calculate $T_{1/2}$ of ²⁹⁷Og by $T_{1/2}^{\rm pre}=\frac{P_0T_{1/2}^{\rm cal}}{P_{\pi}^2}$ with P_{α}^* in Table 2, while Q_{α} is taken from WS3+ [37] and $l_{\rm min}=0$. Finally, according to the standard deviations, $\sigma_{\rm pre}$ for the 64 odd-A nuclei in the same region as ²⁹⁷Og, is 0.696, and the predicted α decay half-life of ²⁹⁷Og is 0.16 ms within a factor of 4.97.

Table 2. Calculations of α decay half-lives and α preformation probabilities and predicted half-lives. Elements with upper suffixes 'm', 'n' and 'p' indicate assignments to excited isomeric states (defined as higher states with half-lives greater than 100 ns). Suffixes 'p' also indicate non-isomeric levels, but used in the AME2016 [48, 49]. '()' means uncertain spin and/or parity. '#' means values estimated from trends in neighboring nuclides with the same Z and N parities.

α transition	$Q_{\alpha}/{\rm MeV}$	$j_{\mathrm{p}}^{\pi} \! \rightarrow \! j_{\mathrm{d}}^{\pi}$	l_{\min}	$T_{1/2}^{\mathrm{exp}}/\mathrm{s}$	$T_{1/2}^{\mathrm{cal}}/\mathrm{s}$	P_{α}	P_{α}^{*}	$T_{1/2}^{\mathrm{pre}}/\mathrm{s}$
$^{251}\mathrm{Cf} \rightarrow ^{247}\mathrm{Cm^n}$	5.77	$1/2^{+} \rightarrow 1/2^{+}$	0	2.84×10^{10}	3.38×10^{10}	0.42	0.22	5.50×10^{10}
$^{253}\mathrm{Cf} \rightarrow ^{249}\mathrm{Cm^m}$	6.08	$(7/2^+) \rightarrow (7/2^+)$	0	4.96×10^{8}	6.37×10^{8}	0.45	0.16	1.39×10^{9}
$^{255}\mathrm{Cf} ightarrow^{251}\mathrm{Cm}$	5.74	$(7/2^+) \rightarrow (1/2^+)$	4	$2.55{\times}10^{12}$	$2.69{\times}10^{11}$	0.04	0.12	7.64×10^{11}
$^{253}\mathrm{Es} \to ^{249}\mathrm{Bk}$	6.74	$7/2^{+} \rightarrow 7/2^{+}$	0	$1.77{\times}10^6$	1.11×10^{6}	0.22	0.14	$2.70{\times}10^6$
$^{255}\mathrm{Es} ightarrow^{251}\mathrm{Bk^m}$	6.40	$(7/2^+) \rightarrow 7/2^+ \#$	0	4.28×10^{7}	4.09×10^{7}	0.33	0.11	1.30×10^{8}
$^{253}\mathrm{Fm} \rightarrow ^{249}\mathrm{Cf^m}$	7.05	$(1/2)^+ \to 5/2^+$	2	2.14×10^{6}	$2.24{ imes}10^{5}$	0.04	0.13	$5.97{ imes}10^{5}$
$^{257}\mathrm{Fm} \rightarrow ^{253}\mathrm{Cf}$	6.86	$(9/2^+) \rightarrow (7/2^+)$	2	$8.68{ imes}10^{6}$	$1.26{ imes}10^{6}$	0.05	0.08	$5.65{\times}10^6$
$^{255}\mathrm{Md} \rightarrow ^{251}\mathrm{Es}$	7.91	$(7/2^-) \rightarrow 3/2^-$	2	$2.28{ imes}10^{4}$	2.41×10^{2}	3.70×10^{-3}	0.09	9.06×10^{2}
$^{257}\mathrm{Md} \rightarrow ^{253}\mathrm{Es}$	7.56	$(7/2^{-}) \rightarrow 7/2^{+}$	1	1.30×10^{5}	3.15×10^{3}	0.01	0.07	1.52×10^4
$^{259}\mathrm{Md} \rightarrow ^{255}\mathrm{Es}$	7.11	$7/2^-\#\to(7/2^+)$	1	$4.43{ imes}10^{5}$	$2.01{\times}10^5$	0.16	0.06	$1.22{\times}10^6$
$^{255}\mathrm{No} \rightarrow ^{251}\mathrm{Fm^m}$	8.23	$(1/2^+) \rightarrow 5/2^+$	2	$6.92{ imes}10^2$	$4.53{\times}10^1$	0.02	0.09	1.78×10^{2}
$^{259}\mathrm{No} \rightarrow ^{255}\mathrm{Fm}$	7.85	$(9/2^+) \rightarrow 7/2^+$	2	4.62×10^{3}	8.13×10^{2}	0.06	0.05	5.21×10^{3}
$^{257}\mathrm{Lr} \rightarrow ^{253}\mathrm{Md^p}$	9.02	$(1/2^-) \rightarrow 1/2^- \#$	0	6.00×10^{0}	1.84×10^{-1}	0.01	0.07	9.66×10^{-1}
$^{259}\mathrm{Lr} \rightarrow ^{255}\mathrm{Md^p}$	8.58	$1/2^-\# \! \to \! 1/2^-\#$	0	$7.93{ imes}10^{0}$	$3.95{ imes}10^{0}$	0.17	0.05	$2.62{\times}10^1$
$^{257}\mathrm{Rf^m} \rightarrow ^{253}\mathrm{No}$	9.16	$(11/2^-) \rightarrow (9/2^-)$	2	4.88×10^{0}	2.72×10^{-1}	0.02	0.07	1.44×10^{0}
$^{259}\mathrm{Rf} ightarrow ^{255}\mathrm{No^p}$	9.03	$7/2^+\#\to(7/2^+)$	0	$2.85{\times}10^{0}$	3.73×10^{-1}	0.05	0.05	2.50×10^{0}
$^{261}\mathrm{Rf} \rightarrow ^{257}\mathrm{No}$	8.65	$3/2^{+}\#\rightarrow(3/2^{+})$	0	$7.97{ imes}10^{0}$	$5.18{ imes}10^{0}$	0.23	0.04	$4.30{\times}10^1$
$^{263}\mathrm{Rf} ightarrow ^{259}\mathrm{No}$	8.26	$3/2^{+}\#\rightarrow (9/2^{+})$	4	$2.20{\times}10^3$	$5.28{\times}10^2$	0.08	0.03	$5.28{ imes}10^{3}$
$^{259}\mathrm{Db} \rightarrow ^{255}\mathrm{Lr^m}$	9.58	$9/2^{+}\#\rightarrow (7/2^{-})$	1	5.10×10^{-1}	2.58×10^{-2}	0.02	0.05	1.71×10^{-1}
$^{259}\mathrm{Sg} \rightarrow^{255}\mathrm{Rf}$	9.77	$(11/2^-) \rightarrow (9/2^-)$	2	4.14×10^{-1}	2.51×10^{-2}	0.02	0.05	1.60×10^{-1}
$^{259}\mathrm{Sg^m}\!\rightarrow^{255}\!\mathrm{Rf^m}$	9.71	$(1/2^+) \rightarrow (5/2^+)$	2	$2.33{ imes}10^{-1}$	$3.67{ imes}10^{-2}$	0.06	0.05	$2.35{ imes}10^{-1}$
$^{261}\mathrm{Sg} \rightarrow ^{257}\mathrm{Rf}$	9.71	$(3/2^+) \rightarrow (1/2^+)$	2	1.86×10^{-1}	3.18×10^{-2}	0.06	0.04	2.54×10^{-1}
$^{263}\mathrm{Sg} \rightarrow ^{259}\mathrm{Rf}$	9.41	$7/2^{+}\#\rightarrow 7/2^{+}\#$	0	$1.07{\times}10^{0}$	1.32×10^{-1}	0.04	0.04	1.28×10^{0}
$^{265}\mathrm{Sg} \rightarrow ^{261}\mathrm{Rf^m}$	8.98	$9/2^{+}\#\rightarrow 9/2^{+}\#$	0	$1.84{ imes}10^{1}$	$2.37{\times}10^0$	0.05	0.03	$2.74{\times}10^1$
$^{265}\mathrm{Sg^m} \! o^{261}\mathrm{Rf}$	9.12	$3/2^{+}\#\rightarrow 3/2^{+}\#$	0	$2.52{\times}10^1$	8.75×10^{-1}	0.01	0.03	$1.01{\times}10^1$
$^{271}\mathrm{Sg} \rightarrow ^{267}\mathrm{Rf}$	8.90		0	2.66×10^{2}	3.20×10^{0}	4.22×10^{-3}	0.02	$5.27{ imes}10^{1}$
$^{261}\mathrm{Bh} \rightarrow ^{257}\mathrm{Db^m}$	10.36	$(5/2^-) \rightarrow (1/2^-)$	2	1.34×10^{-2}	1.45×10^{-3}	0.04	0.05	1.10×10^{-2}
$^{271}\mathrm{Bh} \rightarrow ^{267}\mathrm{Db}$	9.43		0	6.00×10^{2}	1.88×10^{-1}	1.09×10^{-4}	0.02	2.99×10^{0}
$^{265}\mathrm{Hs} \rightarrow ^{261}\mathrm{Sg}$	10.47	$3/2^{+}\#\rightarrow(3/2^{+})$	0	1.96×10^{-3}	8.53×10^{-4}	0.15	0.03	8.78×10^{-3}
$^{265}\mathrm{Hs^m}\!\rightarrow^{261}\!\mathrm{Sg^m}$	10.60	$9/2^+\#\to(11/2^-)$	1	3.60×10^{-4}	4.90×10^{-4}	0.48	0.03	5.05×10^{-3}
$^{267}\mathrm{Hs} \rightarrow ^{263}\mathrm{Sg}$	10.04	$5/2^+\# \rightarrow 7/2^+\#$	2	6.88×10^{-2}	$1.67{ imes}10^{-2}$	0.09	0.03	$2.01{ imes}10^{-1}$
$^{269}\mathrm{Hs} \rightarrow ^{265}\mathrm{Sg}$	9.35	$9/2^{+}\#\rightarrow 9/2^{+}\#$	0	$1.60{\times}10^1$	$8.45{ imes}10^{-1}$	0.02	0.03	$1.15{\times}10^1$
$^{273}\mathrm{Hs} \rightarrow ^{269}\mathrm{Sg}$	9.71	$3/2^+\#\rightarrow$	0	1.06×10^{0}	6.32×10^{-2}	0.02	0.02	1.03×10^{0}
$^{275}\mathrm{Hs} \rightarrow ^{271}\mathrm{Sg}$	9.44		0	2.90×10^{-1}	3.45×10^{-1}	0.42	0.02	5.90×10^{0}
$^{275}\mathrm{Mt} \rightarrow ^{271}\mathrm{Bh}$	10.49		0	$1.17{ imes}10^{-1}$	1.10×10^{-3}	$3.30{ imes}10^{-3}$	0.02	$1.76{ imes}10^{-2}$

Continued on next page

α transition	$Q_{\alpha}/{\rm MeV}$	$j_{\mathrm{p}}^{\pi} \rightarrow j_{\mathrm{d}}^{\pi}$	l_{\min}	$\frac{T_{1/2}^{\text{exp}}/\text{s}}{T_{1/2}^{\text{exp}}}$	$T_{1/2}^{\rm cal}/{\rm s}$	P_{α}	P_{α}^{*}	$T_{1/2}^{\mathrm{pre}}/\mathrm{s}$
$^{267}\mathrm{Ds} \rightarrow ^{263}\mathrm{Hs}$	11.78	$3/2^{+}\#\rightarrow 3/2^{+}\#$	0	1.00×10^{-5}	3.73×10^{-6}	0.13	0.04	3.69×10^{-5}
$^{269}\mathrm{Ds} \rightarrow ^{265}\mathrm{Hs^m}$	11.28	$9/2^{+}\#\rightarrow 9/2^{+}\#$	0	$2.30{ imes}10^{-4}$	$4.08{ imes}10^{-5}$	0.06	0.03	4.62×10^{-4}
$^{271}\mathrm{Ds} \rightarrow ^{267}\mathrm{Hs}$	10.88	$13/2^-\#\to 5/2/^+\#$	5	9.00×10^{-2}	3.25×10^{-3}	0.01	0.03	4.10×10^{-2}
$^{271}\mathrm{Ds^m}\!\rightarrow^{267}\!\mathrm{Hs}$	10.95	$9/2^{+}\#\rightarrow 5/2^{+}\#$	2	1.70×10^{-3}	3.46×10^{-4}	0.07	0.03	4.38×10^{-3}
$^{273}\mathrm{Ds} \rightarrow ^{269}\mathrm{Hs}$	11.38	$13/2^-\#\to 9/2^+\#$	3	$2.40{ imes}10^{-4}$	$5.10{ imes}10^{-5}$	0.07	0.03	7.01×10^{-4}
$^{273}\mathrm{Ds^m}\!\rightarrow^{269}\mathrm{Hs}$	11.58	$3/2^{+}\#\rightarrow 9/2^{+}\#$	4	1.20×10^{-1}	$3.44{ imes}10^{-5}$	1.00×10^{-4}	0.03	4.72×10^{-4}
$^{277}\mathrm{Ds} \rightarrow ^{273}\mathrm{Hs}$	10.83	$11/2^+\#\to 3/2^+\#$	4	6.00×10^{-3}	1.50×10^{-3}	0.09	0.02	2.25×10^{-2}
$^{279}\mathrm{Ds} \rightarrow ^{275}\mathrm{Hs}$	10.09		0	2.10×10^{0}	2.26×10^{-2}	3.77×10^{-3}	0.02	3.42×10^{-1}
$^{281}\mathrm{Ds} \rightarrow ^{277}\mathrm{Hs}$	9.52	$3/2^{+}\#\rightarrow 3/2^{+}\#$	0	$9.26{ imes}10^{1}$	$8.49{ imes}10^{-1}$	$3.21{ imes}10^{-3}$	0.02	$1.26{\times}10^1$
$^{281}\mathrm{Ds^m}\!\rightarrow^{277}\!\mathrm{Hs^m}$	9.46		0	9.00×10^{-1}	1.28×10^{0}	0.50	0.02	1.90×10^{1}
$^{279}\mathrm{Rg} \rightarrow^{275}\mathrm{Mt}$	10.53		0	1.80×10^{-1}	3.60×10^{-3}	0.01	0.03	4.90×10^{-2}
$^{277}\mathrm{Cn} \rightarrow ^{273}\mathrm{Ds^m}$	11.42	$3/2^{+}\#\rightarrow 3/2^{+}\#$	0	8.50×10^{-4}	$6.13{ imes}10^{-5}$	0.03	0.03	7.24×10^{-4}
$^{281}\mathrm{Cn} \rightarrow ^{277}\mathrm{Ds}$	10.46	$3/2^+\#\to 11/2^+\#$	4	1.80×10^{-1}	$5.13{ imes}10^{-2}$	0.10	0.03	6.07×10^{-1}
$^{285}\mathrm{Cn} \rightarrow ^{281}\mathrm{Ds}$	9.32	$5/2^+\#\to 3/2^+\#$	2	3.20×10^{1}	2.62×10^{1}	0.29	0.03	2.81×10^{2}
$^{285}\mathrm{Cn^m}\!\rightarrow^{281}\!\mathrm{Ds^m}$	9.85		0	$1.50{\times}10^1$	$4.22{ imes}10^{-1}$	0.01	0.03	4.52×10^{0}
$^{283}\mathrm{Ed} \rightarrow ^{279}\mathrm{Rg}$	10.51		0	1.60×10^{-1}	$1.64{ imes}10^{-2}$	0.04	0.04	1.63×10^{-1}
$^{285}\mathrm{Ed} \rightarrow ^{281}\mathrm{Rg}$	10.01		0	3.30×10^{0}	3.42×10^{-1}	0.04	0.04	3.19×10^{0}
$^{285}\mathrm{Fl} \rightarrow ^{281}\mathrm{Cn}$	10.56	$\rightarrow 3/2^{+} \#$	0	2.10×10^{-1}	2.48×10^{-2}	0.04	0.04	1.97×10^{-1}
$^{287}\mathrm{Fl} ightarrow^{283}\mathrm{Cn}$	10.16		0	5.20×10^{-1}	2.71×10^{-1}	0.18	0.05	1.99×10^{0}
$^{289}\mathrm{Fl} \rightarrow ^{285}\mathrm{Cn}$	9.97	$5/2^+\#\to 5/2^+\#$	0	2.40×10^{0}	8.52×10^{-1}	0.12	0.05	5.62×10^{0}
$^{289}\mathrm{Fl^m} \rightarrow ^{285}\mathrm{Cn^m}$	10.17		0	1.10×10^{0}	2.33×10^{-1}	0.07	0.05	1.53×10^{0}
$^{287}\mathrm{Ef} \rightarrow ^{283}\mathrm{Ed}$	10.77		0	9.50×10^{-2}	1.43×10^{-2}	0.05	0.06	8.76×10^{-2}
$^{289}\mathrm{Ef} \rightarrow ^{285}\mathrm{Ed}$	10.52		0	3.10×10^{-1}	$5.86{ imes}10^{-2}$	0.07	0.06	3.24×10^{-1}
$^{291}\mathrm{Lv} \rightarrow ^{287}\mathrm{Fl}$	10.90		0	2.80×10^{-2}	1.23×10^{-2}	0.15	0.09	4.92×10^{-2}
$^{293}\mathrm{Lv} \rightarrow ^{289}\mathrm{Fl}$	10.69	$\rightarrow 5/2^{+} \#$	0	8.00×10^{-2}	3.88×10^{-2}	0.17	0.10	1.34×10^{-1}
$^{293}\mathrm{Lv^m}\!\rightarrow^{289}\!\mathrm{Fl^m}$	10.66		0	8.00×10^{-2}	$4.67{ imes}10^{-2}$	0.20	0.10	1.61×10^{-1}
$^{293}\mathrm{Eh} \rightarrow ^{289}\mathrm{Ef}$	11.30		0	$2.10{ imes}10^{-2}$	$2.48{ imes}10^{-3}$	0.04	0.13	6.93×10^{-3}
$^{293}\mathrm{Og}{\rightarrow}^{289}\mathrm{Lv}$	11.92	$1/2^+\#\to 5/2^+\#$	2	1.00×10^{-3}	2.96×10^{-4}	0.10	0.16	6.53×10^{-4}
$^{295}\mathrm{Og}{ ightarrow}^{291}\mathrm{Lv}$	11.70		0	1.00×10^{-2}	$5.49{ imes}10^{-4}$	0.02	0.19	1.03×10^{-3}
$^{297}\mathrm{Og}{ ightarrow}^{293}\mathrm{Lv^m}$	12.00		0		1.04×10^{-4}		0.23	1.60×10^{-4}

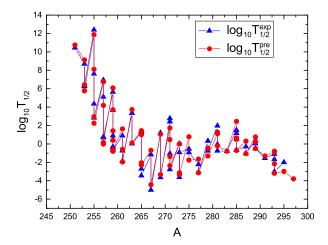


Fig. 2. (color online) Logarithmic half-lives of experimental and predicted data. The blue triangles and red circles denote the experimental half-lives $T_{1/2}^{\rm exp}$ and predicted results $T_{1/2}^{\rm pre}$, respectively.

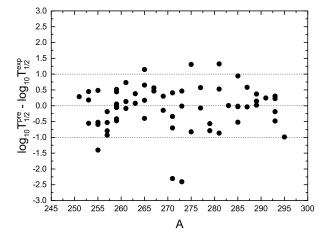


Fig. 3. The logarithmic differences between $T_{1/2}^{\rm pre}$ and $T_{1/2}^{\rm exp}.$

4 Summary

In summary, we predict the α decay half-life of ²⁹⁷Og, and systematically calculate the half-lives of 64 odd-A nuclei in the region 82 < Z < 126 and 152 < N < 184, from ²⁵¹Cf to ²⁹⁵Og, within the TPA. We also extract corresponding α preformation probabilities and a new set of

parameters for α preformation probabilities considering the shell effect and proton-neutron interaction. The spin and parity of the ground states for ²⁶⁹Sg, ²⁸⁵Fl, ²⁹³Lv are predicted to be $3/2^+$, $3/2^+$ and $5/2^+$, respectively. The predicated $T_{1/2}$ of ²⁹⁷Og is 0.16 ms within a factor of 4.97. This work will be useful as a reference for synthesizing ²⁹⁷Og.

References

- S. Hofmann and G. Münzenberg, Rev. Mod. Phys., 72: 733–767 (2000)
- 2 S. Hofmann, Radiochim. Acta, 99: 405–428
- 3 Y. T. Oganessian and K. P. Rykaczewski, Phys. Today, 68: 32–38 (2015)
- 4 Y. T. Oganessian, V. K. Utyonkov, Y. V. Lobanov, F. S. Abdullin et al, Phys. Rev. C, 76: 011601 (2007)
- 5 E. Peik and Z. Kai, Phys. Rev. Lett., 74: 044602 (2006)
- 6 Y. Oganessian, J. Phys. G, 34: R165 (2007)
- 7 Y. T. Oganessian, F. S. Abdullin, P. D. Bailey, D. E. Benker et al, Phys. Rev. Lett., **104**: 142502 (2010)
- 8 P. A. Ellison, K. E. Gregorich, J. S. Berryman et al, Phys. Rev. Lett., 105: 182701 (2010)
- S. Hofmann, S. Heinz, R. Mann, J. Maurer et al, Eur. Phys. J. A, 48: 62 (2012)
- A. Sobiczewski, F. Gareev, and B. Kalinkin, Phys. Lett., 22: 500–502 (1962)
- 11 U. Mosel and W. Greiner, Z. Phys. A, 222: 261-282 (1969)
- 12 K. P. Santhosh and C. Nithya, Phys. Rev. C, 94: 054621 (2016)
- 13 X. J. Bao, S. Q. Guo, H. F. Zhang, and J. Q. Li, Phys. Rev. C, 95: 034323 (2017)
- 14 K. Varga, R. G. Lovas, and R. J. Liotta, Phys. Rev. Lett., 69: 37–40 (1992)
- 15 B. Buck, A. C. Merchant, and S. M. Perez, Phys. Rev. C, 51: 559–565 (1995)
- 16 G. Royer, J. Phys. G, 26: 1149 (2000)
- 17 P. Mohr, Phys. Rev. C, **73**: 031301 (2006)
- 18 C. Xu and Z. Ren, Phys. Rev. C, **74**: 014304 (2006)
- 19 D. N. Poenaru, I.-H. Plonski, and W. Greiner, Phys. Rev. C, 74: 014312 (2006)
- 20 C. Qi, F. R. Xu, R. J. Liotta, and R. Wyss, Phys. Rev. Lett., 103: 072501 (2009)
- 21 H. F. Zhang and G. Royer, Phys. Rev. C, 77: 054318 (2008)
- 22 D. Ni and Z. Ren, Phys. Rev. C, 81: 064318 (2010)
- 23 X. Bao, H. Zhang, H. Zhang et al, Nucl. Phys. A, 921: 85–95 (2014)
- 24 S. A. Gurvitz and G. Kalbermann, Phys. Rev. Lett., 59: 262–265 (1987)
- 25 S. A. Gurvitz, P. B. Semmes, W. Nazarewicz, and T. Vertse, Phys. Rev. A, 69: 042705 (2004)
- 26 Y. Qian and Z. Ren, Phys. Rev. C, 85: 027306 (2012)
- 27 Y. Qian and Z. Ren, Nucl. Phys. A, **852**: 82–91 (2011)
- 28 Y. Qian, Z. Ren, and D. Ni, Nucl. Phys. A, 866: 1-15 (2011)
- 29 X.-D. Sun, P. Guo, and X.-H. Li, Phys. Rev. C, 93: 034316 (2016)
- 30 X.-D. Sun, P. Guo, and X.-H. Li, Phys. Rev. C, 94: 024338 (2016)
- 31 X.-D. Sun, J.-G. Deng, D. Xiang, P. Guo, and X.-H. Li, Phys. Rev. C, **95**: 044303 (2017)
- 32 X.-D. Sun, C. Duan, J.-G. Deng, P. Guo, and X.-H. Li, Phys.

- Rev. C, **95**: 014319 (2017)
- 33 X.-D. Sun, X.-J. Wu, B. Zheng, D. Xiang, P. Guo, and X.-H. Li, Chin. Phys. C, 41: 014102 (217)
- 34 P. Möller, J. R. Nix, W. D. Myers, and W. J. Swiatecki, At. Data Nucl. Data Tables, 59: 185–381 (1995)
- 35 J. Duflo and A. P. Zuker, Phys. Rev. C, **52**: R23–R27 (1995)
- 36 R. C. Nayak and L. Satpathy, At. Data Nucl. Data Tables, 98: 616–719 (2012)
- 37 N. Wang and M. Liu, Phys. Rev. C, 84: 051303(R) (2011)
- 38 N. Wang, M. Liu, X. Wu, and J. Meng, Phys. Rev. C, 93: 014302 (2016)
- 39 N. Wang, M. Liu, X. Wu, and J. Meng, Phys. Lett. B, 734: 215–219 (2014)
- 40 I. Muntian, Z. Patyk, and A. Sobiczewski, Acta Phys. Pol. B, 32: 691 (2001)
- 41 A. Sobiczewski and K. Pomorski, Prog. Part. Nucl. Phys., 58: 292–349 (2007)
- 42 A. N. Kuzmina, G. G. Adamian, N. V. Antonenko, and W. Scheid, Phys. Rev. C, 85: 014139 (2012)
- 43 S. Goriely, N. Chamel, and J. M. Pearson, Phys. Rev. C, 93: 034337 (2016)
- 44 S. Liran, A. Marinov, and N. Zeldes, Phys. Rev. C, 62: 047301 (2000)
- 45 A. Sobiczewski, J. Phys. G, 43: 095106 (2016)
- 46 A. Sobiczewski, Phys. Rev. C, 94: 051302(R) (2016)
- 47 G. Audi, F. Kondev, M.Wang, W. Huang, and S. Naimi, Chin. Phys. C, 41: 030001 (2017)
- 48 W.J. Huang, G. Audi, M.Wang, F. Kondev, S. Naimi, and X. Xu, Chin. Phys. C, 41: 030002 (2017)
- 49 M.Wang, G. Audi, F. Kondev, W.J. Huang, S. Naimi, and X. Xu, Chin. Phys. C, 41: 030003 (2017)
- 50 A. Zdeb, M. Warda, and K. Pomorski, Phys. Rev. C, 87: 024308 (2013)
- 51 B. Buck, A. C. Merchant, and S. M. Perez, Phys. Rev. Lett., 65: 2975–2977 (1990)
- 52 J. J. Morehead, J. Math. Phys., 36: 5431-5452 (1995)
- 53 V. Y. Denisov and A. A. Khudenko, Phys. Rev. C, 79: 054614 (2009)
- 54 C. Qi, Rev. Phys., 1: 77–89 (2016)
- 55 W. M. Seif, M. M. Botros, and A. I. Refaie, Phys. Rev. C, 92: 044302 (2015)
- 56 C. Xu, Z. Ren, G. Röpke, P. Schuck, Y. Funaki, H. Horiuchi, A. Tohsaki, T. Yamada, and B. Zhou, Phys. Rev. C, 93: 011306(R) (2016)
- 57 C. Xu, G. Röpke, P. Schuck, Z. Ren, Y. Funaki, H. Horiuchi, A. Tohsaki, T. Yamada, and B. Zhou, Phys. Rev. C, 95: 061306(R) (2017)
- 58 C. Xu and Z. Ren, Nucl. Phys. A, **760**: 303–316 (2005)
- 59 H. F. Zhang, G. Royer, Y. J. Wang, J. M. Dong, W. Zuo, and J. Q. Li, Phys. Rev. C, 80: 057301 (2009)
- 60 S. Guo, X. Bao, Y. Gao, J. Li, and H. Zhang, Nucl. Phys. A, 934: 110–120 (2015)